# The Seven Hills School - Class of 2019

#### **SEVEN HILLS HIGHLIGHTS**

- · All students take an advanced college preparatory curriculum
- · Financial Aid awarded to 31% of Upper School students
- · Students come from 68 ZIP codes
- · Student body includes 32% students of color
- · Flexible Credit Alternative ways of earning credit through online, college or self-designed and mentored projects
- · Study Abroad Exchange/home-stay experiences in China, France, Spain, and Greece and Italy
- · Athletics: 85% of students play a team sport
- · Arts: 80% of the Class of 2018 took arts courses beyond our requirements

#### **ACADEMIC RIGOR**

- · Admission to Honors and AP courses is selective and depends on past performance and departmental approval. Due to the rigor of those courses, students are counseled to limit the number they take.
- · All AP students are expected to take the AP exam.
- · Post-AP electives Multivariable Calculus, Modern Political Theory.

#### **EXPERIENTIAL LEARNING**

This program helps students develop self-awareness of where their interests lie, facilitates exploration of those interests, and provides students with pertinent realworld experiences through job shadows, internships, community service, college course work, and other relevant activities. Students may elect to earn concentrations in such fields as Community Engagement, Environmental Stewardship, Global Citizenship, Political Engagement, The Arts, Technology and Innovation, Engineering and Design, Integrated Wellness, or Social Justice.

> THE **SEVEN**

### **FACULTY**

52 members 45 with advanced degrees 4 college counselors 9:1 student/faculty ratio

#### **CLASS SIZES FALL 2018**

Grade 9 - 87 Grade 10 - 82 Grade 11 - 97

Grade 12 - 87

#### **CALENDAR**

Two 18-week semesters, each divided into two 9-week quarters.

Block schedule: 80-minute classes in two-day rotation

#### **GRADING INFORMATION**

#### **WEIGHTED GRADES ON 4.0 SCALE**

Introductory College Prep:	no weight
College Prep with pre-req:	additional +.25 weight
Honors Courses:	additional +.5 weight
AP and Post-AP Courses:	additional +1.0 weight

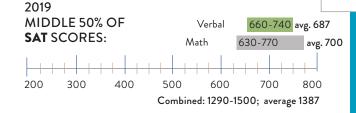
Full course list by weight is available at:

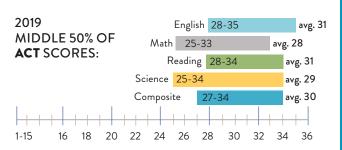
7hills.org/weighting

"Pass" is given no weight but is computed in credits earned.

### 2019 **SAT & ACT SCORES**

SAT Subject Tests	AVG			
Math 1	694			
Math 2	752			
Chemistry	755			
Molecular Biology	680			
Environmental Biology	680			
Physics	730			
U.S. History	658			
French	585			
Spanish	710			
Latin	650			
Literature	710			
Avg Subject Test Score	710			





## **GRADUATION REQUIREMENTS** Academic Curriculum:

- English 4 credits
- Math 4 credits
- History 3 credits
- Science 3 credits
- World Language 3 credits
- Fine and Performing Arts 1.5 credits
- Health and PE 1 credit

Personal Challenge: Self-designed, self-conducted project defended before faculty committee and presented to school community

Community Service: Individual volunteer project culminating in written reflection

### **NATIONAL MERIT RECOGNITION**

Class of 2019 - 22%

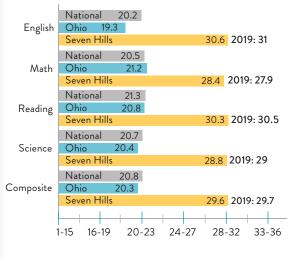
Class of 2018 - 20%

Class of 2017 - 25%

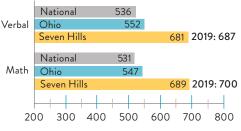
Class of 2016 - 29%

Class of 2015 - 27%

#### ACT AVERAGES - 2018:



#### SAT AVERAGES - 2018:



#### **FIVE-YEAR MATRICULATION LIST (2014-2018)**

American University - 2 American University of Paris - 1 Amherst College - 1 Babson College - 1 Barnard College - 1 Bates College - 1 Belmont University - 3 Beloit College - 1 Bentley University - 1 Boston College - 1 Boston University - 3 Bowdoin College - 2 Brandeis University - 1 Bryn Mawr College - 1 Bucknell University - 1 Butler University - 1 California Institute of Technology - 1 California Institute of the Arts - 1 Carleton College - 2 Carnegie Mellon University - 2 Case Western Reserve University - 5 Catholic University of America - 1 College of Charleston - 1 The Citadel - 1 Clemson University - 1 Colby College - 3 Colgate University - 1 College of Wooster - 3 Colorado College - 2 Colorado State University - 2 Columbia College Chicago - 2 Columbia University - 6 Cornell University - 8 Dartmouth College - 1 Davidson College - 2

University of Dayton - 3 Denison University - 2 DePaul University - 4 Dickinson College - 1 Drexel University - 1 Duke University - 4 Earlham College - 2 Eckerd College - 1 Elon University - 3 Emerson College - 1 Emory University - 3 Florida Gulf Coast

University - 1 Florida State University - 1 Franciscan University - 1

Franklin & Marshall College - 1 George Washington University - 6

Georgetown College - 1 Gettysburg College - 1 Hamilton College - 1 Hampshire College - 1 Harvard University - 3 Haverford College - 2 Indiana University - 7

> Johns Hopkins University - 2 Kalamazoo College - 1 Kenyon College - 5 Lafayette College - 1 Lake Forest College - 1 Loyola University Chicago - 4

Lynn University - 1 Marquette University - 2 Massachusetts Institute of Technology - 1 Miami University - 16 Michigan State University - 1

Michigan Technological University - 1

Middlebury College - 1 Muskingum University - 2 New York University - 4 Northeastern University - 2 Northern Kentucky University - 2

Northwestern University - 4 Ohio Northern University - 1 Ohio University - 3 Ohio State University - 25 Ohio Wesleyan University - 1

Pratt Institute - 2

Institute - 1

Technology - 5

Design - 2

the South - 1

Skidmore College - 1 Southern Methodist University - 3 Spelman College - 1 St. Lawrence University - 1 Syracuse University - 5 The New School - 1 Thomas More College - 4 Tufts University - 4 Tulane University - 3 Tuskegee University - 2

University of Richmond - 2 University of Rochester - 3 University of South Carolina - 8 University of Southern California - 1 University of Texas, Austin - 2 University of Texas, Dallas - 1 University of Toledo - 1 University of Adelaide (Australia) - 1

In state-24% Public - 41% Out of Private - 59% state - 76%

West - 5%

Midwest - 46% East - 30% South - 18% International

University of St. Andrews

Otterbein University - 1 Union College - 1 University of Akron - 2 University of Arizona - 3 Princeton University - 3 University of British Columbia Purdue University - 5 Rensselaer Polytechnic (Canada) - 1 University of California, Rhode Island School of Design - 1 Berkeley - 2 University of Chicago - 7 Rhodes College - 1 Rice University - 3 University of Cincinnati - 35 Roanoke College - 1 University of Colorado - 2 University of Dayton - 3 Rochester Institute of University of Denver - 1 University of Illinois - 3 Saint Louis University - 1 University of Kentucky - 8 Sarah Lawrence College - 1 Savannah College of Art and University of Miami - 2 University of Michigan - 7 School of Visual Arts - 1 University of Missouri - 1 Sewanee: The University of University of Notre Dame - 1 University of Pennsylvania - 3 University of Pittsburgh - 4

(Scotland) - 2

University of Vermont - 1 University of Virginia - 1 Vanderbilt University - 7 Virginia Commonwealth University - 1 Wake Forest University - 2 Washington College - 1 Washington University in St. Louis - 13 Wellesley College - 2 Williams College - 1 Wilmington College - 1 Wittenberg University - 1 Institute - 1

#### ADVANCED PLACEMENT TESTS (as of June 2018)

155 students took a total of 323 AP tests; 96% scored 3 or higher; 78% scored 4's and 5's

TEST %	3 and higher	AVG score	5	4	3	2	1	Total
Biology	95%	3.5	5	14	15	5	0	39
Calculus AB	88%	3.9	5	7	3	2	0	17
Calculus BC	96%	4.4	16	8	2	0	1	27
(AB subscore)	95%	4.6	18	7	1	1	0	27
Chemistry	100%	4.7	13	5	0	0	0	18
Chinese	100%	5	1	0	0	0	0	1
Comp Sci A	90%	4	8	6	4	2	0	20
English Lang	100%	4.3	17	24	3	0	0	44
English Lit	93%	3.7	9	17	14	3	0	43
European Hist	100%	4.2	13	11	6	0	0	30
French Lang	100%	4.2	1	3	0	0	0	4
Latin	100%	4.2	2	2	1	0	0	5
Physics C (E&M)	46%	3.1	5	0	1	5	2	13
Physics C (Mech)	85%	4	4	7	0	2	0	13
Spanish Lang	100%	4.7	4	2	0	0	0	6
Spanish Lit	100%	5	2	0	0	0	0	2
US History	97%	4.3	17	12	4	0	1	34
Total #			138	125	54	20	4	
Total %	96%		41%	37%	18%	5%	1%	

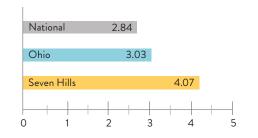
#### ADVANCED PLACEMENT SCHOLARS:

17 AP Scholars: average score 3.83

15 AP Scholars with Honor: average score 4.15

38 AP Scholars with Distinction: average score 4.38 8 National AP Scholars: average score 4.59

### MEAN ADVANCED PLACEMENT SCORES



#### **2018 CURRICULUM**

English English 9

English 10; English 10 Honors English 11; English 11 Honors English 12; AP English

Literature Speech Journalism

Creative Writing

**Mathematics** 

Algebra I Geometry; Geometry Honors Algebra II; Algebra II Honors Probability and Statistics; Probability and Statistics

Honors

Pre-Calculus; Pre-Calculus Honors

Calculus; AP Calculus AB; AP Calculus BC Multivariable Calculus

(Post AP)

Programming I Programming II

Computer Science

Worcester Polytechnic

Xavier University - 1 Yale University - 3 Yeshiva University - 2 Computer Engineering AP Computer Science A

History World History I World History II AP European History U.S. History and

History

Environmental Studies Modern Political Theory

One-semester Electives: Intro to Archaeology Economics Global Issues: Asia Global Issues: The Non-

Postmodern America Since 1968 Environmental History

Science Biology; Biology Honors

Environmental Science Environmental Studies Psychology Engineering A; Engineering B Macro Engineering Micro Engineering Government; AP U.S.

Global Issues Since 1945 Honors

(Post AP)

Asian World

Chemistry; Chemistry Honors

Physics; Physics Honors Anatomy and Physiology

Biotechnology AP Biology AP Chemistry

Chinese

Chinese I Honors Chinese II Honors Chinese III Honors Chinese IV Honors

AP Physics C

French French I

French II: French II Honors French III; French III Honors French IV

AP French Lang and Culture French V Honors

Latin

Latin II Honors Latin III Honors Latin IV Honors AP Latin

Spanish Spanish I A & B Spanish I

Spanish C Spanish II; Spanish II Honors Spanish III; Spanish III

Honors Spanish IV Spanish V Honors AP Spanish Language and

Culture AP Spanish Literature and

Choral Music Concert Chorus Chamber Ensemble

Culture

Instrumental Music Contemporary Ensemble Symphonic Ensemble

Theater Theater I Theater II Improvisation Technical Theater Theater Directing

Visual Arts General Art Drawing Painting Sculpture Graphic Design Digital Imaging Film and Animation Ceramics Art History

PE & Health Physical Education Health

Interdisciplinary Experiential Learning Seminar in Entrepreneurship

### **STAFF**

Susan Marrs 513.728.2463 Director of College

Counseling

Alex Catalan 513.728.2461

Assistant Director of College Counseling

Julie DiRoma 513.728.2479 College Counselor

Beth Driehaus 513.728.2467 College Counselor

Christopher Garten Head of School

Matthew Bolton, Ph.D. Head of Upper School

**Nick Francis** 513.728.2465 Director of Experiential Learning



THE **SEVEN HILLSDALE CAMPUS** 5400 Red Bank Road **ISCHOOL** Cincinnati, Ohio 45227



Disclosure Policy
The Seven Hills College Counseling Office will answer questions posed by colleges regarding major disciplinary action in secondary school reports, midyear reports, and final school reports. Students are expected to disclose such information to the colleges as well.

#### Accreditation

National Association of Independent Schools Independent Schools Association of the Central States Ohio Association of Independent Schools State of Ohio

CEEB/ACT 361-005

**HILLSDALE CAMPUS** 5400 Red Bank Road Cincinnati, Ohio 45227

THE SEVEN HILLS SCHOOL